# Bortek INDUSTRIES, INC.

## A FAMILY COMPANY SINCE 1969 **SC6000** Rider Scrubber

### First in Power Cleaning Equipment

## Industrial-grade productivity.

SC6000

Productive | Extended runtime Durable | Compact package for harsh environments Easy to use | Intuitive industrial design Sustainable | Optimized water and chemical usage

## SWEEPERLAND.COM

SUPPLIES SUPPLIES SUPPLIES SUPPLIES SUPPLIES

# Higher productivity with a lower cost

## Unparalleled durability and ease of use.

- 1 Larger battery capacity for up to 30% greater run-time
- **2** Off-set deck allows edge cleaning without added complexity or cost
- **3** SmartFlow<sup>™</sup> automatically adjusts water flow with speed, cutting water and chemical use by up to 50%
- *4* Extended-life cylindrical-deck design for trouble-free operation
- **5** SmartKey<sup>™</sup> provides unique supervisor and user-level access
- **6** Tools-free design and click-on disc brushes make brush and squeegee blade replacements a smooth, and fast process

# Food and beverage Warehouses

1

2

4 6

Distri

# to clean.



# Manufacturing plants bution centers


# Effective. Sustainable.

### DustGuard<sup>™</sup>



DustGuard<sup>™</sup> minimizes side broom fugitive dust generation and provides optimal sweeping performance. (optional)

### SmartFlow™



SmartFlow<sup>™</sup> adjusts solution flow with the machine's speed, using up to 50% less water and chemicals. Proportionally higher productivity with fewer dump and refill cycles per tankful.

### Vac wand



Wet vacuuming in more confined areas. (optional)

### **EcoFlex<sup>™</sup> System**



Flexible cleaning solution with intuitive modes of operation. (optional)

### Off-set deck



The off-set deck provides high quality edge cleaning without any added complexity or cost.

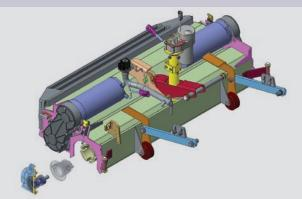
### Wash hose kit



Apply solution to the floor in conjunction with vac wand, or used for machine cleaning. (optional)

## Durable. Customizable.

### Extended life cylindrical deck



Provides up to 4X longer drive component life compared to nearest competitor.

### SmartKey<sup>™</sup>



Provides unique levels of user access to produce consistent results and reduces total cost of cleaning.

### Impact detection



Minimizes downtime and associated repair costs through greater operator accountability.

### Heavy duty bumper



Protects the value of your investment by minimizing risk of damage from frontal impact. (optional)

Available with





### Under the hood.

Models	SC6000 <sup>™</sup> 36C	SC6000 <sup>™</sup> 34D	SC6000 <sup>™</sup> 40D
i de la companya de l	Scrubbing and Recovery Systems		
Scrub Deck Type	Cylindrical	Disc	
Scrub Path	36 in (91 cm)	34 in (86 cm)	40 in (102 cm)
Maximum Scrubbing Coverage Rate Per Hour	93,450 ft	88,250 ft	103,850 ft
Scrub Brush Size	36 x 7.1 in (102 x 18 cm)	17 in (43 cm)	20 in (51 cm)
Scrub Brush Speed	760 rpm 250 rpm		
Brush Motor Power	2 x 1 hp (0.8 kW)		
Sweeping Path with Optional Side Broom	43 in (109 cm)	Not Applicable	
Debris Hopper Capacity	0.43 fť (12.2 L)	Not Applicable	
Solution / Recovery Tank Capacity	50 gal (190 L)		
Vacuum Motor	0.8 hp (0.6 kW) - dual vac optional		
Waterlift (Sealed)	Single Vac - 57 in (145 cm) / Dual Vac - 63 in (160 cm)		
	Battery and Propulsion System		
Battery Options / Run Time	36 V, 310 wet/312 AGM Ah C20 – Up to 3.5 hrs		
	36 V, 420 Ah wet C20 – Up to 4.5 hrs		
Propulsion System	Variable speed AC brushless drive		
Propel Speed Forward	5.6 mph (9 km/hr)		
Propel Speed Reverse	2.6 mph (4.2 km/hr)		
Propel Motor (Peak)	1.6 hp (1.2 kW)		
Gradeability			
Transport @ Gross Weight	18.5% (10.5°)		
Scrubbing	12.2% (7°)		
	Dimensions/Weight/Sound		
Length	70 in (178 cm)		
Width	46 in (117 cm)	39 in (99 cm)	46 in (117 cm)
Height	62.3 in (158 cm)		
Minimum Aisle Turn	79.5 in (202 cm)		
Weight			
GVW	2,359 lb (1,070 kg)		
Empty	1,784 lb (810 kg)		
Sound Level IEC 60335-2-72, ISO 11201*	69 dB A		

Specifications subject to change without notice.

### SC6000<sup>™</sup>

#### Available Accessories:

- Right side broom
- EcoFlex
- DustGuard
- Tubular heavy-duty bumper
- Overhead guard
- Rear squeegee guard
- LED headlights
- Wash hose kitSuspension seatWarning beacon
  - Back-up alarm
- Vac wand
- Autofill kit
- Onboard charger

#### We also offer industrial vacuums and pressure washers. Please visit us on the web, or ask your sales representative for more information.





Reach a new standard of cleaning power. Visit http://www.sweeperland.com or contact your Bortek sales representative to learn more.



### SWEEPERLAND.COM

### SERVICE & FULFILLMENT CENTERS

#### **PENNSYLVANIA LOCATIONS**

4713 & 4719 Gettysburg Rd | Mechanicsburg, PA 17055 105 North 16th St | Lebanon, PA 17046 11070 Parker Dr | North Huntingdon, PA 15642 1318 Bob Mellow Dr | Olyphant, PA 18434


#### NEW JERSEY LOCATIONS

2702 Cindel Dr, Unit 1 | Cinnaminson, NJ 08077 100 North 12th St | Kenilworth, NJ 07033

#### CONNECTICUT LOCATION

39A N Plains Industrial Rd | Wallingford, CT 06492







E-mail: info@sweeperland.com Phone: 800.626.7835

